


## SVF410 Strathmore Floor Register 4" x 10"

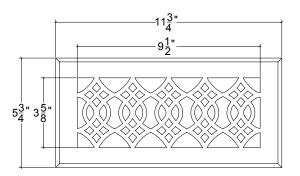
Available Finishes:

- Antique Brass
- Polished Nickel
- Polished Brass Unlacquered
- Black

Base Material: Solid Brass

Steel louvers are attached with machine screws to all face plates







Floor Supply Register: Face plate and pre-attached louvers. Simply drop into place Wall Supply Register: Face plate with screw holes and pre-attached louvers. Install using wood screws supplied Return Air Vent: Face plate with screw holes and NO louver. Install using wood screws Sizing: Measure the size of the duct opening, not the size of the vent cover faceplate Hamilton Sinkler will pre-attach the louvers with machine screws. No duct tape required

HVAC technical note: the typical open area of the face plate is 60% with non-directional louvers

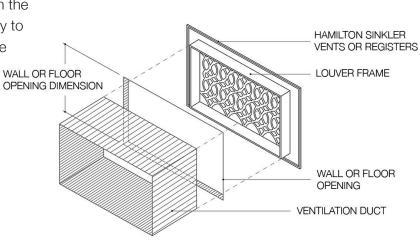
1 of 2

Tel: 212-760-3377 orders@hamiltonsinkler.com Fax: 212-760-3362 www.hamiltonsinkler.com

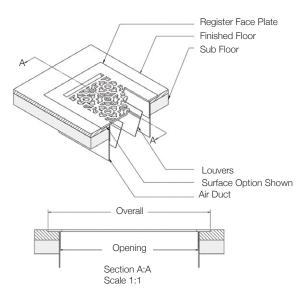


How to Measure:

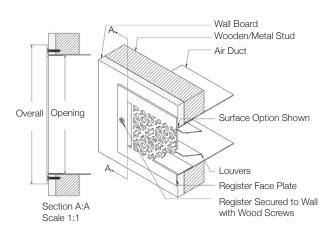
To determine the size of register or vent you require, measure the opening in the floor or wall. The most accurate way to determine the size is to measure the duct itself.



Floor Supply Vents or Registers:



Wall Supply Vents or Registers:



2 of 2